## **UGSA12J**

# **Ultra fast Plastic Power Rectifiers**

VOLTAGE: 600V CURRENT:12.0A



#### **FEATURE**

- Plastic package has Underwriters Laboratories Flammability Classification 94V-0
- Ideally suited for use in very high frequency switching power supplies, inverters and as free wheeling diodes
- Ultra fast recovery time for high efficiency
- Excellent high temperature switching
- Glass passivated junction
- •High voltage and high reliability
- High speed switching
- Low forward voltage

#### **MECHANICAL DATA**

Case: JEDEC TO-220 molded plastic body over

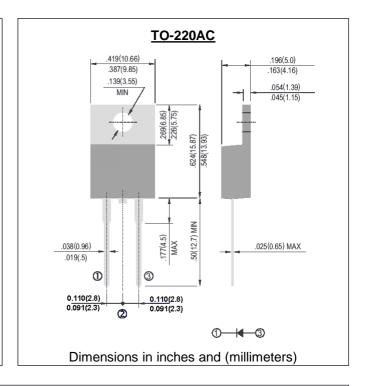
passivated chip

Terminals: Plated axial leads, solderable per

MIL-STD-750, Method 2026

Polarity: Color band denotes cathode end

Mounting Position: Any



### MAXIMUM RATINGS AND ELECTRICAL CHARACTERISTICS

(single-phase, half-wave, 60HZ, resistive or inductive load rating at 25°C, unless otherwise stated)

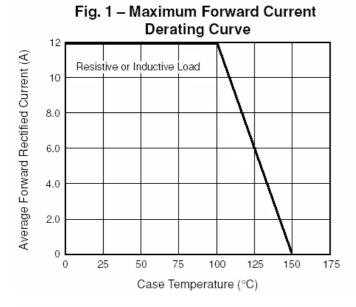
	SYMBOL	UGSA12J	units
Maximum Recurrent Peak Reverse Voltage	Vrrm	600	V
Maximum RMS Voltage	Vrms	420	V
Maximum DC blocking Voltage	Vdc	600	V
Maximum Average Forward Rectified at Tc =100°C	If(av)	12.0	Α
Peak Forward Surge Current 8.3ms single half sine-wave superimposed on rated load	Ifsm	120	А
Maximum Forward Voltage at rated Forward Current and 25°C	Vf	2.9	V
Maximum Reverse Recovery Time (Note 1)	Trr	20	nS
Maximum DC Reverse Current Ta =25°C at rated DC blocking voltage Ta =125°C	lr	10 100	μΑ
Typical thermal resistance junction to case	Rth(jc)	1.7	C/W
Storage and Operating Temperature Range	Tstg, Tj	-55 to +150	°C

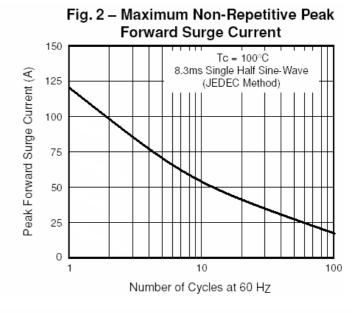
Note:

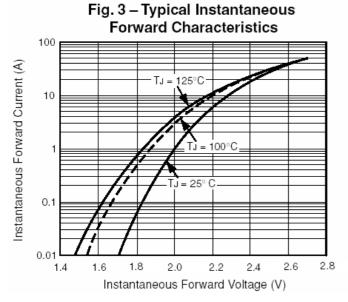
1. Reverse Recovery Condition If =0.5A, Ir =1.0A, Irr =0.25A

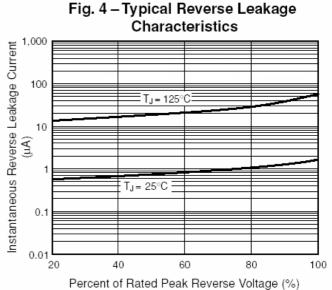
Rev.A1 www.gulfsemi.com

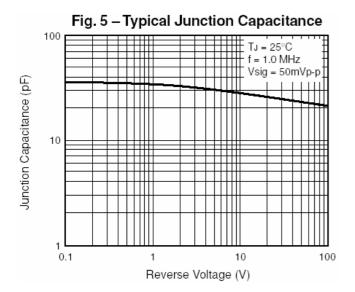
#### **RATINGS AND CHARACTERISTIC CURVES UGSA12J**











Rev.A1 www.gulfsemi.com